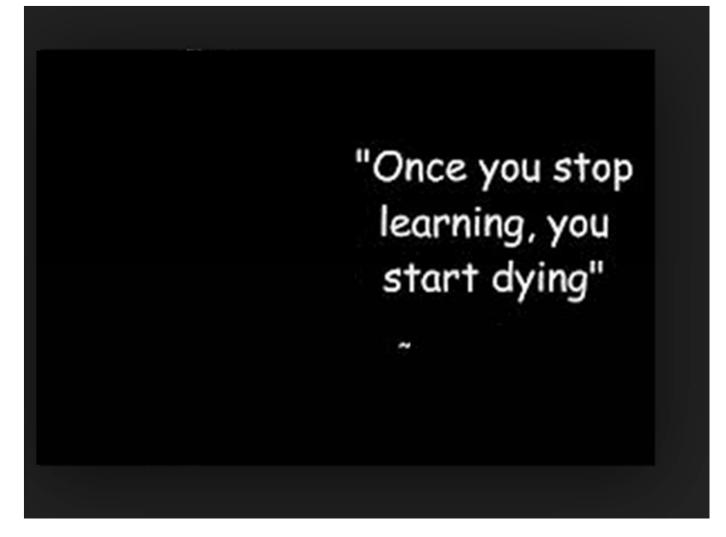
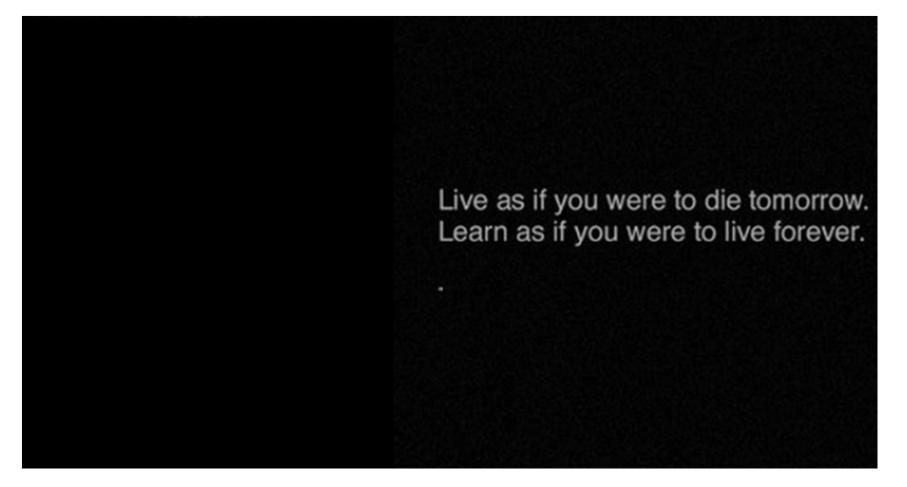
# ifelong-learning technology creativity future fluid fast-paced inquiry

Senior Design I

Electrical Engineering and Computer Science Dr. Charles Kim

www.mwftr.com





"Life itself is your teacher, and you are in a state of constant learning."

### Lifelong Learning – What?

- Boundless Learning
  - Not confined to classroom
  - Learning in a range of situations
  - Life-Long:
    - Learning throughout life
    - Entire life cycle ("from the cradle to the grave")

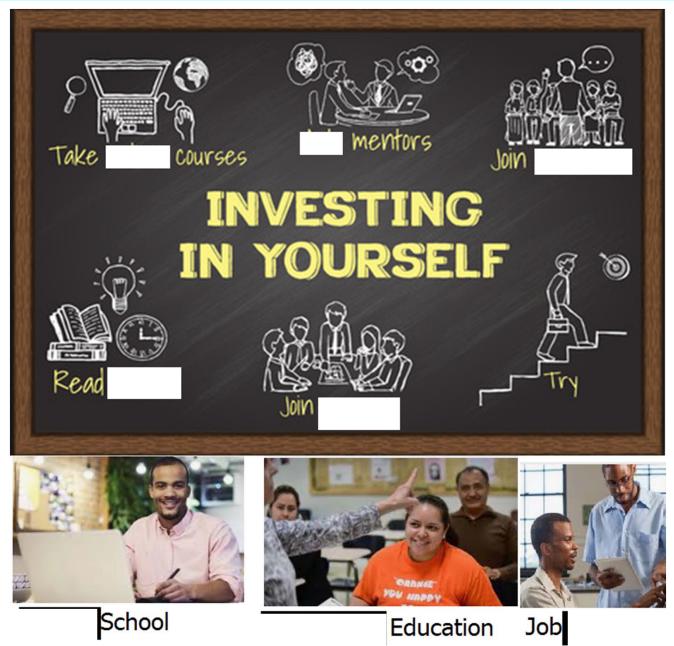
#### - Life-Wide:

- Embedded in all life contexts and situations
  - School, **Home**, Workplace, **Group**, **Team**, Community,
  - Web, Online, Remote learning
- 24/7 Schooling
  - "Anywhere anytime"
  - Learning in daily interaction with the world around

### Lifelong Learning – Why ?

- Background:
  - Knowledge-based economy
  - Growing speed of technological changes
  - Globalization of all influence
  - Needs to improve/update skills and competences.
- Voluntary, and <u>self-motivated</u> pursuit of knowledge for the purpose of
  - Personal or professional <u>development</u>
  - Enhancement of <u>social inclusion</u> and <u>active</u> <u>citizenship</u>
  - Enhancement of <u>self-sustainability</u> competitiveness and employability

#### Lifelong Learning – Where? (i.e., Contexts)



# **Benefit of Lifelong Learning**

#### Individual

- Updated knowledge, skills, values, attitudes, and understanding
- Sharpened mind, interpersonal skills, and career opportunities
- Community
  - Productive and innovative workers

### Economy

- Stronger economy through the skilled, knowledgeable, and able individuals
- Enhanced life (well-being) for all members

### Lifelong Learning – Practical Approach

10 Simple Ways To Engage In Lifelong Learning - TeachThought https://www.teachthought.com/learning/10-simple-ways-to-engage-in-lifelong-learning/

#### Ways To Engage in Lifelong Learning

- 1. 10 Ways To Engage In Lifelong Learning.
- 2. by Andrea Leyden.
- 3. Read widely and often.
- 4. Keep smart company.
- 5. Teach others.
- 6. Keep a list of things you want to explore.
- 7. Start your own project.
- 8. Use a personal learning environment.
- 9. Find a job that encourages learning and collaboration

10. Make it a priority!



# Lifelong Learning — Last Slide Before Timeline

The capacity to learn is a gift; The ability to learn is a skill; The willingness to learn is a choice.

meetville.com

18

Brian Herbert

### **Timeline - Updated**

Date	Activities
<b>M</b> 11/04/2019	Lecture on Life-Long Learning
F 11/08/2019	<ul> <li>Week 5: Submission deadline of Solution Design <u>Report</u></li> <li>(5:00pm via email)</li> </ul>
F 11/15/2019	Submission deadline of Video File (PechaKucha format) (5:00pm)
<b>M</b> 11/18/2019	In-class Video Presentation of Solution Generation Process
<b>M</b> 11/25/2019	<ul> <li>Last Class</li> <li>Lecture on Peer-Evaluation (&amp; Final Exam)</li> <li>Submission deadline of technical essay 2</li> </ul>
<b>T</b> 12/03/2019	1 – 2 pm Final Exam
<b>W</b> 12/4/2019	5:00pm via email Submission of Peer Evaluation